## Recombinant JAK2 (532-1132) protein



Catalog No: 81311, 81611Quantity: 20, 1000 μgExpressed In: BaculovirusConcentration: 0.2 μg/μl

Source: Human

**Buffer Contents:** Recombinant JAK2 (532-1132) protein is supplied in 25 mM HEPES-NaOH pH 7.5, 300 mM NaCl, 10% glycerol, 0.04% Triton X-100 and 0.5 mM TCEP.

**Background:** JAK2 (Janus Kinase 2), also known as Tyrosine-Protein Kinase JAK2 or JTK10, is a non-receptor tyrosine kinase involved in various processes such as cell growth, development, differentiation or histone modifications. In the cytoplasm, JAK2 plays a pivotal role in signal transduction via its association with type I receptors such as growth hormone (GHR), prolactin (PRLR), leptin (LEPR), erythropoietin (EPOR), thrombopoietin (THPO); or type II receptors including IFN-alpha, IFN-beta, IFN-gamma and multiple interleukins. Following ligand-binding to cell surface receptors, JAK2 can phosphorylate specific tyrosine residues on the cytoplasmic tails of the receptor, creating docking sites for STATs proteins. Then it can subsequently phosphorylate the STATs proteins once they are recruited to the receptor. Phosphorylated STATs then form homodimer or heterodimers and translocate to the nucleus to activate gene transcription. JAK2 signaling is implicated in diverse biological processes such as cell cycle progression, apoptosis, mitotic recombination, genetic instability and alteration of heterochromatin.

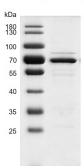
**Protein Details:** Recombinant JAK2 (532-1132) protein that includes amino acids 532-1132 of human JAK2 protein (accession number NP\_004963.1) was expressed in a baculovirus expression system and contains an N-terminal FLAG-Tag. The molecular weight of the protein is 71 kDa.

**Application Notes:** Recombinant JAK2 (532-1132) protein is suitable for use in the study of enzyme kinetics, inhibitor screening, and selectivity profiling.

**Storage and Guarantee:** Recombinant proteins in solution are temperature sensitive and must be stored at -80°C to prevent degradation. Avoid repeated freeze/thaw cycles and keep on ice when not in storage. This product is guaranteed for 6 months from date of arrival.



JAK2 (532-1132)

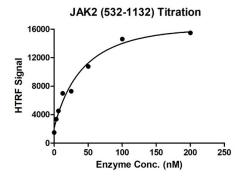


## Recombinant JAK2 (532-1132) protein gel

10% SDS-PAGE gel with Coomassie blue staining

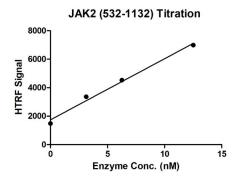
MW: 71 kDa

Purity: >90%



## HTRF assay for Recombinant JAK2 (532-1132) protein activity

1  $\mu$ M TK substrate was incubated with different concentrations of JAK2 (532-1132) protein in a 10  $\mu$ I reaction system containing 1×Enzymatic Buffer, 5 mM MgCl2, 1 mM DTT, 5 nM SEB and 100  $\mu$ M ATP for 1 hour. The detection reagents were added and incubated with the reactions for 1 hr. All the operations and reactions were performed at room temperature, and HTRF KinASE TK assay was used to detect the enzymatic activity



## HTRF assay for Recombinant JAK2 (532-1132) protein activity

1  $\mu$ M TK substrate was incubated with different concentrations of JAK2 (532-1132) protein in a 10  $\mu$ I reaction system containing 1×Enzymatic Buffer, 5 mM MgCl2, 1 mM DTT, 5 nM SEB and 100  $\mu$ M ATP for 1 hour. The detection reagents were added and incubated with the reactions for 1 hr. All the operations and reactions were performed at room temperature, and HTRF KinASE TK assay was used to detect the enzymatic activity